
#### **R-Panel**

Heavy-duty strength you can count on.



R-Panel/PBR-Panel is a low slope metal roof and wall panel with 1.25" high ribs at 12" apart. R-Panel installs quickly and cost efficiently on slopes as low as 1:12 making it our most popular panel chosen for commercial and agricultural use.



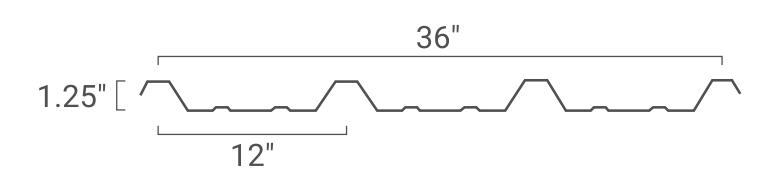
#### **Design & Size**





We provide R-Panel custom cut to the inch per your specifications. Any length is available from 3' up to 45'.

R-Panel's design features four 1.25" high ribs, spaced 12" on center. Thickness options include 26 and 24 gauge standard and 22 gauge optional.





### **Warranty & Finish**



R-Panel is available in both SMP painted, Kynar 500® painted, and non-painted Galvalume. Unpainted Galvalume is popular for commercial roofs, while the painted options are popular for roofs and walls of commercial and general purpose buildings.

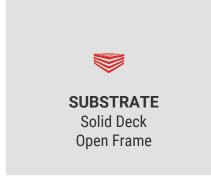


### Purpose & Use

R-Panel is the Super-Duty® contender of metal roof and wall systems. Whether you choose R-Panel for its ability to handle slopes as low as 1:12 or open framing spans as far as 5'-7' apart, R-Panel lives up to the demands you place on it.

R-Panel is most chosen for commercial and industrial roofs and walls, though it blends in well in most architectural design.









#### INTENT Commercial Industrial





Metal Roofing, Nationwide bestbuymetals.com

## Inspiration

























# PEOPLE



**MAKE** 





THE





DIFFERENCE